





### Let us inspire you...

The GEMINI ceramic wall and floor tile collection offers an extensive range which has been individually handpicked and designed to appeal to every style imaginable. Taking inspiration from both traditional styles and the very latest trends captivating the interiors world, GEMINI's vast collection explores beautiful natural stone effect tiles alongside textured décors, ornate patterns, sumptuous colours, and both classic and contemporary styles.

With 100's of designs to choose from, the perfect tile can be chosen to meet both practical and aesthetic considerations in your home. Exclusive tile ranges within the GEMINI collection look to stay ahead of the trends and introduce unique and innovative finishes that will transform your interior with ease.



#### **CONTENTS**



BATHROOM TILES



KITCHEN TILES

Page 2

Page 28



LIVING AREA



ALL TILES

Page 40

Page 57

Front cover: Varadero (page 76)

GEMINI is a registered trademark of CTD Tiles Limited.

#### BATHROOM TILES

A place of relaxation, the bathroom is the perfect space to evoke the feeling of a spa-like sanctuary. Whether tiles are used on the floor, in the shower, or as a decorative splashback behind a basin, there are endless ways to achieve an inviting bathroom scheme that will see you through the years.

Choose from timeless natural stone-effects, sophisticated marble looks and on-trend wood effect tiles. Go big with large format designs or explore geometric patterns or subtle textures of waves, hexagons and diamonds in a variety of sizes. Turn the page and discover how GEMINI can transform your bathroom, wetroom, en suite or cloakroom.



#### What's your style?



	100
Creative Cloakrooms	4
Marble-Effect	(
Textured	10
Patterned	14
Metro Brick	10
Large Format	18
Natural Stone-Effect	20
Wood-Effect	22
Mosaics	24

26


**Customer Gallery** 

# TOP TREND REGIONS Clogkrooms

The cloakroom might be the smallest room in the house but it's a space that shouldn't be forgotten about! It's an area that allows you to showcase your true sense of style through the patterns and colours you choose. Whether it's powerful patterns or soft neutral shades, it's easy transform your cloakroom into a space that will never look out of place.











#### KEEPING IT LIGHT

Light and textured surfaces will open up the corners of any cloakroom, whether it's the three dimensional patterns of *Cliveden* and *Kingston*, or the country-inspired high-gloss *Poitiers* collection. Try introducing a touch of colour to the space by pairing bold or pastel tiles with white.



## Marble

The elegant look of marble works well in any style of bathroom, from traditional to modern, and will help you create a truly sensational scheme. Marble-effect tiles perfectly capture the beautiful patterns and veining seen in real marble, allowing you to achieve a luxurious look without breaking the bank. To add some personality, simply add a few vibrant accessories.





#### Calacatta Gold

How can you make marble even more elegant? Gorgeous gold veining courtesy of *Calacatta Gold*.

Page 90



#### IN THE SAME VEIN

Each tile is designed with subtle tone and texture variations, so you can choose from smooth marble-effect designs or raised matt surfaces. Whatever you choose, the exquisite markings and veining will deliver an understated yet sophisticated feel to your new bathroom.







#### **LIGHT TO DARK**

Marble isn't just limited to white, you can also explore darker shades in grey or black for a different tone in your bathroom. While white tiles create a bright atmosphere, the darker shades will deliver a grand elegance that makes your bathroom all the more luxurious.









#### HEXAGONS

Whether big or small, hexagons are a top-trend for interior design. To incorporate this six-sided wonder with subtlety, try the beautifully understated *Cliveden* Concept décor tiles.

Cliveden Concept White Page 120



#### SQUARES

Reminiscent of mosaics, the *Polesden* Art décor tiles add depth to walls with 3D textures in a square layout which looks truly amazing when light is cast across the surface.

Polesden
Art White
Page 122



#### RECTANGLES

A pared-back split face look, the rectangular décor tiles of the *Knole* collection deliver a rustic textured effect ideal for a cottagecore scheme.

Concept Cream
Page 116



#### **SPLIT FACE**

A natural fit thanks to its stone and wood textures, split face is a gorgeous addition to bathroom walls. The effect is reminiscent of exposed brickwork, with each tile showing mixed layers that combine to create a rustic mosaic. The shade variations add to the effect, creating a wonderful pairing of texture and tone.














## Patterneo

Gone are the days when everything had to be white or neutral, now is the time to be more adventurous with your choices! As the latest interior trends have encouraged a more confident approach to colour and pattern, decorative tiles have become a design must-have, instantly transforming your interior.





#### **BRIGHT BLUES**

Feeling blue? You're not alone! Blue is enjoying the spotlight in the world of interiors thanks to its refreshing tone which easily brightens up your bathroom. Bring some cool blue shades into your scheme with the patterned *Arles* wall tiles or the Victorian-style *Havana* collection.



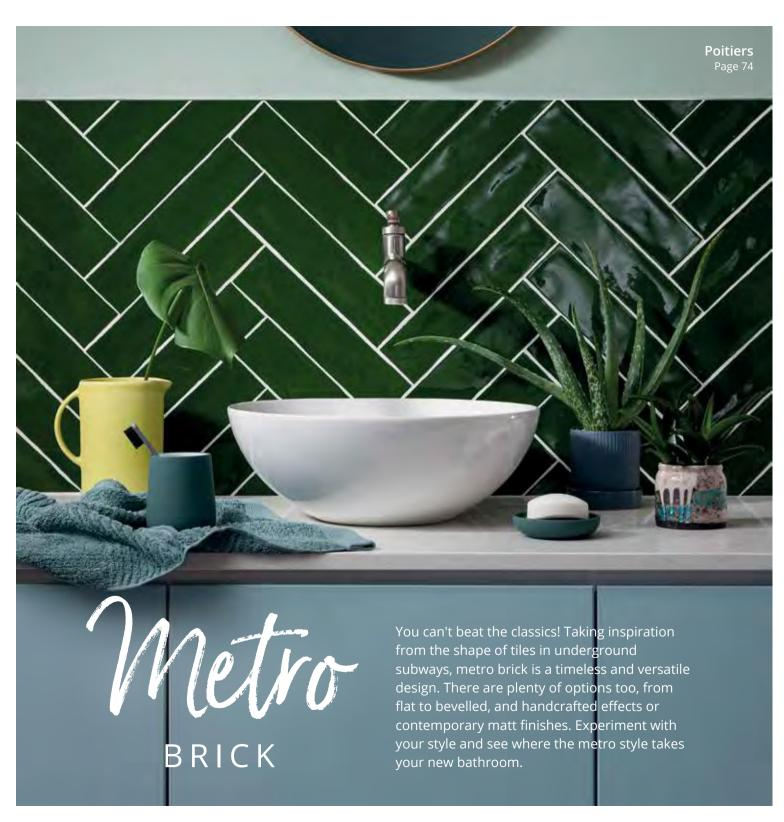




#### FEATURE FLOOR

A statement floor with a detailed patterned will draw your eye to key features in your bathroom, like a free-standing bath or walk-in shower space. You can even zone the space with coordinating plain tiles around the perimeter, such as the sumptuous green shades of *Contrasti*.

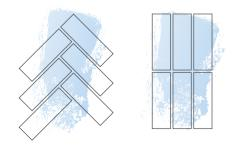
Varadero











#### **PLAYFUL PATTERN**

When tiling your bathroom walls with metro brick tiles, consider your layout style – choose anything from simple, classic brick patterns, interesting vertical designs, trend-setting herringbone compositions, or even step away from the norm with a showcase angled layout.

# Large

Large format tiles have been a must-have for the last few years, and the trend shows no signs of slowing down. Using large format tiles on your bathroom walls or floors not only gives you a more continuous and seamless look, it also means fewer grout lines, so your surfaces are easier to clean and maintain. A stunning look that saves you time? Sounds like a winner!





#### **STYLE SHOWCASE**

Large format tiles show off the textures in the tiles with great effect, particularly the exquisite markings and veining of marble-look tiles. The realistic stone patterns stretch across the entire surface and keep focus on the design.



#### Marmori

If you're seeking a sleek and luxurious finish on a budget, consider tiling halfway up your walls with a large format design.

Page 10








#### CHISELLED STONE

For a modern twist on a classic look, explore three-dimensional stone-effect décors and textured split-face designs which add depth and interest to your walls and draw the eye to key features in your bathroom.





## WOOO EFFECT

Everyone loves the look of wood, and wood-effect tiles are an impressive and affordable alternative to the real thing. Each tile has a textured matt surface with realistic grains and knots, but since it's porcelain you can be confident knowing this product won't need to be treated, sealed and sanded like natural materials. These tiles are more durable than real wood, and will deliver the urban chic or Scandinavian cabin vibes you're craving.









# A BIT PARQUET A traditional flooring layout that's highly sought after, small format wood effect tiles lend themselves very well to a classic herringbone pattern. The Sherwood collection is the ideal size for showcasing

this vintage style of feature flooring.



## Mosqies

Nothing brings flair to your bathroom quite like mosaics. Whether it's colour or pattern you're looking for, a statement mosaic is a superb way to realise your design ambitions. With contrasting designs made of glass, metal, stone and porcelain in a wonderful variety of shapes and styles, they're perfect for creating a unique and impressive aesthetic in your bathroom.

You can even use mosaics inside wall niches and add mood lighting, or use full mosaic sheets to create superb splashbacks.

tiling wetroom floors, with their

numerous grout lines providing

all-important slip resistance.






#### TRULY VERSATILE

Did you know mosaics are perfect for creative flourishes in the bathroom? Most mosaics are supplied on a mesh sheet that can be fixed onto curved surfaces or cut and used as a border; an ideal way to complement your wall tiles.

Mosaics



## CUSTOMER Inspirational bathrooms GALLERY from real homes



#### @stylingnumber19\_

"We love our *Cuban* tiles, they work perfectly with our herringbone wall tiles and dark painted walls."

The Cuban Silver Ornate tiles are a truly spectacular floor in this bathroom. The pattern is a real style statement, while the monochrome scheme has left space to decorate the walls in a luxurious deep green.



Cuban Page 80



#### @home\_is\_where\_the\_ hodge\_is

"We've managed to create a show stopping bathroom in a really tiny space with different tiles and finishes on the walls and floor."

Pastel green tones paired with tasteful 3D textures have delivered a fresh and tactile look to this bathroom.



Poitiers & Barrington Pages 74 & 118

We love it when our customers show off their home renovations! When you complete your project using GEMINI tiles, make sure you spread the joy by sharing a photo and tagging us using #geminitiles.



#### @littlehouseinlondon


We love the maximalist approach in this bathroom renovation, created by combining pattern and colour in an attention-grabbing scheme.

The *Cuban* Silver Star tile adds monochromatic pattern to the floor in shades of grey, while the *Dyroy* Green tile adds interest to the walls with wonderful shade variations.



Dyroy & Cuban Pages 58 & 80

**Barrington** Page 118



#### KITCHEN TILES

The ideal place to showcase individuality and interest, kitchens provide the perfect blank canvas for expressing your true sense of style. With the ability to transform the look of a space with ease, tiles can be used on the walls, floors or as a splashback in the kitchen to introduce hints of playful pattern and colour, or to establish a sophisticated scheme.



### What's your style?



Cottagecore	30
Colourful	32
Splashback	34
Floor	36

Customer Gallery



TOP

## CORE

Bring the outdoors in and embrace rustic textures with the popular cottagecore trend. Earthy colour palettes and hints of modern farmhouse style are combined in one superb scheme. From ornate patterned designs to classic metro brick styles, it's perfect for achieving a nostalgic look that is inspired by country cottage living.






### STATEMENT PIECES

The *Havana* and *Cuban* collections are an ideal choice for incorporating mid-19th century style. Whether used on a wall or floor, a stunning look can be created through the decorative detailing of the tile.









#### NATURAL VIBES

The cottagecore trend is also all about embracing nature, and wood-effect tiles are perfect for adding warmth to your kitchen.

The Aspenwood range in particular recreates the distinctive texture and charm of fresh wood.





#### POWER OF PURPLE

One of the most talked about colours in interior design, you can easily channel this colour into your own home through tiles like the multi-tonal Dyroy collection.

Aubergine Page 58





#### A HINT OF MINT

A cooling pastel shade that is vibrant and fresh, mint will transform your kitchen into an energising, positive space.

Poitiers Mint Green Page 74



Varadero Mint Green Page 76



#### BOLDLY BLUE

Linked to creativity and serenity, blue is a shade that boosts productivity, making it a perfect choice for the kitchen.


Poitiers Azure Blue Page 74



## SPLASH BACK

Practical as well as stylish, a splashback is an integral part of the kitchen that ties your overall look together. As people become more daring with their style, an eye-catching splashback is also an ideal way to show some design flair! Bold colours, intricate patterns, or 3D textures... From your tiles choice to the layout and pattern, you can add a splash of personality into your kitchen.









#### **GROUT ON TOP**

The colour of your grout has a big effect on the look of your tiles, especially on a focal point like a kitchen splashback. A contrasting shade will emphasise the tile layout, while a similar colour will unify the overall look. For more advice on choosing your grout colour see page 182.

#### THE HEX FACTOR >

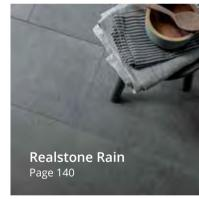
Create a truly distinct splashback with the geometric shapes and patterns of the *Varadero* hexagon collection. The subtle honeycomb shape, combined with fresh mint and light grey hues, provides the perfect backdrop for an active kitchen.











## FLOOR TILES

Even if you're not a keen cook, it's likely you'll spend a lot of time in your kitchen, as will the rest of your family. Pets, muddy boots, messy food and high heels are all things to take into account when choosing your kitchen flooring. Floor tiles are an extremely durable, long-lasting solution to a busy kitchen, as well as offering a range of distinct style choices. Whatever look you're going for, you'll find a floor tile that delivers a superb look and reliability for years to come.





#### **BIGGER & BETTER**

Large format tiles are a popular kitchen flooring choice if you're looking to create a contemporary, elegant open plan environment for your kitchen and dining area. Fewer grout lines give a smooth, sleek overall look, which has the added bonus of also being easy to clean!



### POWER OF PATTERN

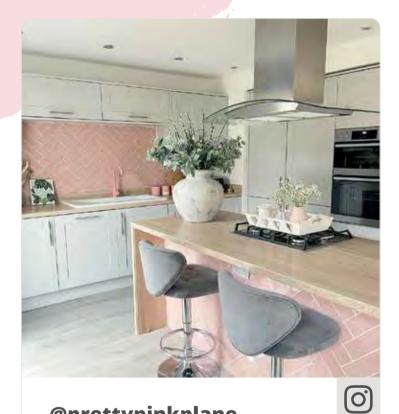
Patterned tiles will revamp your kitchen with characterful charm. Bold intricate patterns, like those in the beautiful *Contrasti* collection, are perfect for classical schemes, whilst the delicate detailing of *Havana* brings a softer approach to traditional homes. Or for an ultra-modern look, go for the hexagonshaped *Varadero* collection.







## CUSTOMER Inspirational kitchens GALLERY from real homes



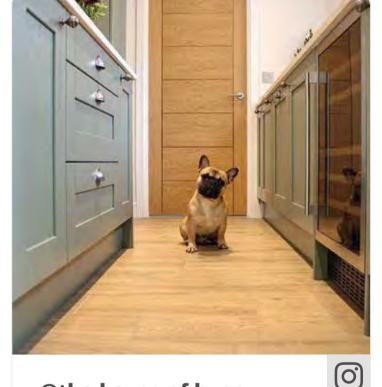
#### @prettypinkplane

"The tiles were exactly what I was looking for, the perfect colour and style, and they've really transformed the kitchen."

The pastel pinks of the *Poitiers* collection have transformed this kitchen into a bright and welcoming space. The colour choice adds personality and pairs wonderfully with the white cabinets and wood surfaces.



Poitiers Page 74



#### @the.house.of.hugo


"We love our natural looking wood-effect tiles that fit perfectly with our modern country interior theme. They certainly have the seal of approval from Hugo our French Bulldog!"

Wood-effect floor tiles are a great choice for a busy kitchen contending with families or pets. They'll withstand the foot traffic and look amazing too!



Treverkever Page 168

We love it when our customers show off their home renovations! When you complete your project using GEMINI tiles, make sure you spread the joy by sharing a photo and tagging us using #geminitiles.

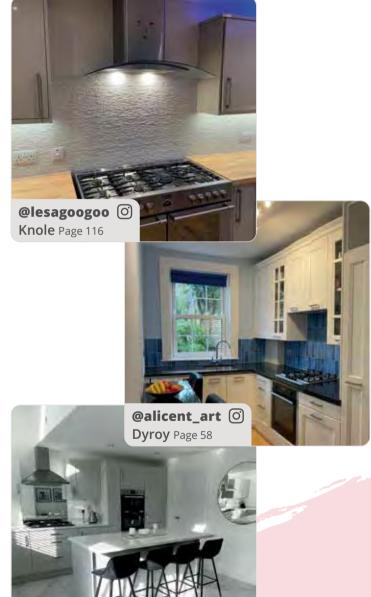


#### @mammawrites

showstopping statement!

This contemporary kitchen is emboldened by the rich blue colour and striking pattern of the Varadero tiles. The hexagon shape of the tiles adds extra flair to the design, which coordinates perfectly with the white counter tops and cabinetry. Embrace this distinctive collection in your own kitchen for a

Varadero Page 76



@from\_one\_new\_build\_to\_the\_next ③

Kingston Page 88

#### LIVING AREA TILES

With durable and easy to maintain surfaces, tiles are an attractive alternative to carpets and real wood, making them ideal for any living areas throughout the home. From large format tiles in open plan living areas, to patterned and decorative tiles on fire surround hearths, your living spaces can be transformed with sophisticated and statement designs.

You can add an extra touch of comfort by installing underfloor heating, transforming your living area into a truly cosy space and treating your feet to wonderful warmth.



### What's your style?



- SE TO THE MENT	A
Maximalism	42
Living Room	<b>4</b> 4
Open Plan Living	48
Hallway	50
Fire Surrounds and Wood Burners	52
Customer Gallery	56








There's no such thing as too much when it comes to maximalism. Every design choice needs to be a statement, so colourful and patterned tiles are a must. The *Titan* collection delivers a classic metro brick style in rich shades, ideal as a backdrop for your vibrant furniture and accessories. Alternatively, go for a high contrast patterned tile like the *Cuban* or *Contrasti* collections.













#### **SCANDISTYLE**

Wood-effect tiles on walls are perfect for providing a minimal Scandinavian cabin setting or introducing warmth and texture for an inviting, rustic scheme. The *Inwood* collection has a reclaimed wood finish which celebrates the natural beauty of wood.



 $\mathbf{I}$ 

#### SENSING A PATTERN

A monochrome colour scheme can still boast plenty of character when you select tiles with detail and pattern. The *Dyroy* collection features attractive shade variation, and when paired with the swirling patterns of *Contrasti* the overall look is chic and contemporary.











#### FEATURE WALLS

Statement pieces can define a living space, and a feature wall is the go-to choice to add a great focal point. Decorative tiles are a striking choice when transforming your room, with textured, patterned and colourful tiles all ideal for that pop of personality. Consider the rich hues of *Titan*, or the crackle-effect of *Handcrafted*; wonderful designs that will elevate your scheme.

Dyroy & Contrasti

4621672 9731872 9731

## Den Plan LIVING

With the rise in popularity of open plan living, people are now choosing to cook, relax and entertain in the same space. This creates an opportunity for a cohesive design flowing throughout your home and has seen an increase in demand for large format tiles, bigger and better than ever before. This style creates a unified feeling of continuity, which can help to make your space appear larger than it really is.





#### **SEAMLESS STYLE**

Larger tiles are particularly appropriate if you are looking to create a contemporary and elegant open plan environment for your kitchen and dining area, as fewer grout lines mean a smoother and sleeker look overall. Choose tiles in lighter shades of grey or cream to make a welcoming space you'll love to spend time in.







## tallway

Hallways aren't just there to take you from room to room, they're the first area you see when you open your front door and therefore have the potential to make a real impact. Create a lasting first impression with statement style choices such as patterned floors and rich colours. With porcelain tiles, you can also be assured your feature flooring will withstand a busy household.



#### MAKE AN ENTRANCE

For those keen to achieve a modern twist without overpowering the entrance, the blue and white tiles from *Havana* add an effortlessly minimalist finish to the modern home.

Or embrace a monochrome palette of white, silver grey and bold black with *Cuban*.

















#### **SCANDI WARMTH**

Add character to your fireplace by embracing pared-back neutral tones of white, silver grey and bold black. These monochrome colours sit beautifully across both the hearth and surround of the fireplace, leaving the perfect level of drama without overpowering your space.









#### RELIGHT YOUR FIRE

The textured surfaces of the *Slate Mix*, *Tiffany* and *Vesuvio* collections reflect the charismatic charm of stone in its natural state. With an unpolished finish and tonal flecks of colour, these split face-effect tiles are an elegant choice for fireplaces or wood burner surrounds.



## CUSTOMER Inspirational living areas GALLERY from real homes



#### **@thehouseofdickenstocks**

The monochrome geometric patterns of the Cuban Silver Star tile bring classic style to this neutral fireplace. The backdrop of grey tones complement the restrained colour palette and pair wonderfully with the tactile textures and natural shades of the decorative firewood. Introduce pattern to your own fireplace and create a focal point worthy of your attention!



Cuban Page 80



We love it when our customers show off their home renovations! When you complete your project using GEMINI tiles, make sure you spread the joy by sharing a photo and tagging us using #geminitiles.



#### DYROY

#### COLOURFUL TILES

Small format metro tiles featuring a delicate crackle effect. The versatile colourways are perfect for achieving a rustic, timeless look.

Material Glazed ceramic Suitability Walls Shade variation | V4

Usage | All internal rooms Fire surrounds\*





58 DYROY \*See guidelines on page 190.

#### TITAN

#### COLOURFUL TILES

Vibrant and eye-catching, the beautiful *Titan* collection is the perfect choice for adding a splash of colour to the walls of your home.


Material | Glazed ceramic Usage | All internal rooms Suitability | Walls Fire surrounds\*

Shade variation V4


#### 300x100x7.5mm (10 tiles shown)




Cloudy Gloss B0046439




Ruby Gloss B0046441



Smoke Gloss B0046440



Forest Gloss B0046443



Ocean Gloss B0046442







60 TITAN \*See guidelines on page 190.

#### NADOR

#### COLOURFUL TILES

A trendy, rustic collection which delivers on character and colour. The monochrome look is further elevated by tonal variations across the tiles.

Material | Glazed ceramic Usage | All internal rooms

Suitability Walls

Fire surrounds\*

Shade variation V3



Mint Gloss B0046940



62 NADOR \*See guidelines on page 190.

#### **ARLES**

#### METRO BRICK TILES

Finely patterned and bursting with character, this collection will bring your room to life with its distinctive colours and rustic shading.

Material Glazed ceramic

Usage | All internal rooms Suitability Walls Fire surrounds\*

#### 300x100x7.5mm



Snow Gloss B0041761





Sea Gloss B0041762

Forest Gloss B0041764

#### Random mix of 12 designs per box (12 tiles shown)



Snow Décor Mix Gloss Coordinates with Snow and Sea



Silver Décor Mix Gloss Coordinates with Silver



Cream Décor Mix Gloss Coordinates with Forest

Suitable for decorative fire surrounds\*

#### ALBA

#### METRO BRICK TILES

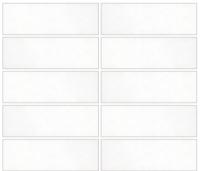
An eye-catching small format brick effect tile with natural shading and strong colour options, the Alba collection is perfect for any living space. Suitability Walls

Material Glazed ceramic Usage | All internal rooms

Fire surrounds\*

Shade variation V1


#### 300x100x7.5mm (10 tiles shown)




Blanco Gloss B0046428



Verde Gloss B0046431



Crema Gloss B0046429



Blue Royal Gloss B0046430



Pizarra Gloss B0046432









#### **DEVON**

#### COLOURFUL TILES

Bevelled metro brick tiles with a rustic crackleeffect surface finish, the *Devon* collection is a real statement piece in a range of bold colours.

Material Glazed ceramic Usage | All internal rooms Suitability Walls Fire surrounds\*

### 240x69x8mm (10 tiles shown) Pearl Gloss B0046655 Grey Gloss B0046654 Pink Gloss B0046653 Emerald Gloss B0046656 Ocean Gloss B0046657







68 DEVON \*See guidelines on page 190.

# SHIMMER

### METRO BRICK TILES

A classic metro brick style with a defined bevel, the colourways of *Shimmer* are perfect for crafting a subtle or bold living space.

200x100x7mm (10 tiles shown)



Mint Gloss B0046445



Midnight Blue Gloss B0046446




Material Glazed ceramic Usage | All internal rooms

Fire surrounds\*

Suitability | Walls

Charcoal Gloss B0046447






70 SHIMMER \*See guidelines on page 190.

### **BEVELLED**

### METRO BRICK TILES

Ideal for creating a metro-inspired look, the *Bevelled* collection is the ultimate in contemporary classic style.

200x100mm (10 tiles shown)



White Bevelled B0030962



Cream Hueso Bevelled B0030961



Material Glazed ceramic
Usage All internal rooms

Fire surrounds\*

Suitability Walls

Black Bevelled B0030960 Suitable for decorative fire surrounds\*

**72 BEVELLED** \*See guidelines on page 190.

### **POITIERS**

### COLOURFUL TILES

From simple brick patterns to trendy herringbone compositions, the vibrant *Poitiers* collection is a stylish option for any room.

Material Glazed ceramic

Usage | All internal rooms Suitability Walls Fire surrounds\*

### 150x75x9mm (4 tiles shown)







White Gloss B0041778

Moonlight Light Grey Gloss B0041780

#### 300x75x9mm (4 tiles shown)



White Gloss B0041770



Rose Pink Gloss B0041776




Bordeaux Gloss B0044239



Moonlight Light Grey Gloss B0041775



Mint Green Gloss B0041777



Green Gloss B0044240



Azure Blue Gloss B0041773



Indigo Gloss B0044241





74 POITIERS \*See guidelines on page 190.

### **VARADERO**

### PATTERNED HEXAGON TILES

Introduce a pop of colour with the added twist of a geometric pattern with the Varadero collection of hexagon tiles.

Rose Matt B0045443



Azure Matt B0045444

Material | Glazed porcelain Usage | All internal rooms

Underfloor heating

Suitability Walls

Slip rating R10



### CONTRASTI

### PATTERNED TILES

Combine patterns with coordinating plain tiles to zone your floor spaces and draw the eye to a key feature in your room.

Material | Glazed porcelain Usage | All internal rooms Suitability Walls

Fire surrounds\*
Underfloor heating

Floor grade 4 (Tappeto Grigio & Tappeto Antracite) 5 (All other colours)

Slip rating R10 Shade variation V2

200x200x10mm (4 tiles shown per pattern)



Tappeto Grigio B0044048



Tappeto Ottanio B0044047

B0044046



Tappeto Antracite B0043619

Coordinating plain tiles within this range



Bianco Grigio B0044044 B0044045



Ottanio



Antracite B0043620

Get the look with DYROY walltileson page 58 Suitable for wood burner surrounds

78 CONTRASTI \*See guidelines on page 190.

### CUBAN

### PATTERNED TILES

These playful patterns preserve the iconic Encaustic style, whilst updating the design to suit contemporary living.

Material Glazed porcelain

Suitability

Usage | All internal rooms


Fire surrounds\*
Underfloor heating

Floor grade 4 Slip rating R10

### 223x223x10mm (4 tiles shown)



Silver Star B0040550



Silver Ornate B0040551




Silver Sky B0040552



White Star B0040547



White Ornate B0040549



Black Block B0040553


Coordinating plain tiles within this range



Bayamo White B0041554



Bayamo Grey B0041555



80 CUBAN \*See guidelines on page 190.

### **HAVANA**

### PATTERNED TILES

Combining tradition with the latest interior trends, *Havana* brings a refined style statement with subtle yet distinctive tonal colours.

### 223x223x10mm (4 tiles shown)



White Garder



Material Glazed porcelain
Usage All internal rooms

Fire surrounds\*
Underfloor heating

Suitability

Floor grade 4

Slip rating R10

Silver Garden B0041550



White Herald B0041552



Silver Flower B0041553

Coordinating plain tiles within this range



Bayamo White B0041554



Bayamo Grey B0041555



82 HAVANA \*See guidelines on page 190.

# **VICTORIAN**

### PATTERNED TILES

The Victorian collection is both beautiful and hardwearing. Get creative and plan a Victorian-inspired floor in your hallway, porch, or even outside.

Sheet size 300x300x8mm



Octagon White & Black Dot B0022691

25x25x8mm

TR1/2D Black14 Triangle B0032905

Octagon Melbourne Corner B0023421

216x216x151x8mm



280x151x8mm



Octagon Melbourne Border 1 Strip B0023420

98x98x8mm

Material Porcelain

Suitability | Walls

Floor grade 5

Slip rating R10

Usage All internal rooms External spaces

Underfloor heating




B0004641



B0004640

Victorian Octagon Design











### CARRARA BRICK

MARBLE-EFFECT TILES

Beautiful and elegant carrara-effect tiles, perfect for kitchen splashbacks and pairing with larger format marble-effect floor tiles.

300x100x7.5mm (10 tiles shown)

White Gloss B0046426



Material Glazed ceramic
Usage All internal rooms

Fire surrounds\*

Suitability | Walls

Shade variation V1

White Matt B0046427







86 CARRARA BRICK \*See guidelines on page 190.

# KINGSTON

### MARBLE-EFFECT TILES

Bring a luxurious finish to your home with the chic, elegant appeal of these marble-inspired tiles. Add a modern touch with the wave textured décors.

	600x300x10.3mm	600x600x9.6mm
Material	Glazed ceramic	Glazed porcelain
Usage	All internal rooms	All internal rooms
Suitability	Walls	Walls Floors Underfloor heating
Slip rating	-	R9
Additional	Rectified	-

#### 600x300x10.3mm



White Brillo B0041856



Graphite Brillo B0041857



Concept White Brillo B0041858




Concept Graphite Brillo 80041859

### 600x600x9.6mm



White Matt B0041860



Graphite Matt B0041861







# CALACATTA GOLD

### MARBLE-EFFECT TILES

The deep calacatta veins within these beautiful tiles are tinted with gold shades to add a glamorous touch to a classic marble look.

	890x290x10mm	600x600x9.5mm
Material	Glazed ceramic	Porcelain
Usage	All internal rooms	All internal rooms
Suitability	Walls	Walls Floors Underfloor heating
Floor grade	-	4
Shade variation	V2	V2
Additional	Rectified	Rectified

#### 890x290x10mm




White Gloss B0046420



White Décor Gloss B0046421

#### 600x600x9.5mm



White Matt B0046422



### **CALACATTA**

### LARGE FORMAT TILES

Surround yourself with the luxurious look of marble-effect tiles in a range of sizes to suit any interior design ambitions.

Material | Glazed porcelain

Usage | All internal rooms

Suitability | Walls

Underfloor heating

Floor grade 5

Slip rating R9

Additional Rectified

600x300x9mm



White Matt B0044863

600x600x9mm




White Matt B0044865

1200x600x9mm



White Matt B0044864

900x900x9mm



White Matt B0044866





# **B&W STAR**

### MARBLE-EFFECT TILES

This beautiful white marble-effect collection brings a classic look to walls and features a glossy finish for effortless glamour.

	600x200x9mm	900x300x9mm	600x600x9mm
Material	Glazed ceramic	Glazed ceramic	Glazed porcelain
Usage	All internal rooms	All internal rooms	All internal rooms
Suitability	Walls	Walls	Walls Floors Underfloor heating
Shade variation	V3	V3	V3
Additional	Rectified	Rectified	Rectified

#### 600x200x9mm

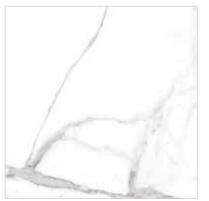


White Gloss B0046489

### 900x300x9mm



White Gloss B0044109



White Semi-polished B0044119



White Décor Gloss B0046490



White Décor Gloss B0044110



# **B&W STAR**

### MARBLE-EFFECT TILES

Achieve the timeless look of natural marble with these elegant, monochrome large format tiles with stylish coordinating wave décors.

	900x300x9mm	600x600x9mm
Material	Glazed ceramic	Glazed porcelain
Usage	All internal rooms	All internal rooms
Suitability	Walls	Walls Floors Underfloor heating
Shade variation	V3	V3
Additional	Rectified	Rectified

#### 900x300x9mm




Black Gloss B0044111




Black Décor Gloss B0044112

600x600x9mm



Black Semi-polished B0044120



# NEBULA

### MARBLE-EFFECT TILES

These warm white tiles with coordinating three dimensional décor adds a modern twist on a traditional design.

	900x300x9mm	600x600x9mm
Material	Glazed ceramic	Glazed porcelain
Usage	All internal rooms	All internal rooms
Suitability	Walls	Walls Floors Underfloor heating
Additional	Rectified	Rectified

#### 900x300x9mm



White Gloss B0044115



White Semi-polished B0044122



White Décor Gloss B0044116



# NEBULA

### MARBLE-EFFECT TILES

Sophisticated, high gloss large format tiles, capturing the look of real marble and featuring tactile décors for a modern twist on a classic design.

	900x300x9mm	600x600x9mm
Material	Glazed ceramic	Glazed porcelain
Usage	All internal rooms	All internal rooms
Suitability	Walls	Walls Floors Underfloor heating
Additional	Rectified	Rectified

#### 900x300x9mm



Grey Gloss B0044113



Grey Semi-polished B0044121



Grey Décor Gloss B0044114



# **TUNDRA SKY**

### MARBLE-EFFECT TILES

Capture the sophisticated, timeless look of real marble with statement, large format tiles.
The sleek décor is a must for an elevated finish.

	600x200x9mm	900x300x9mm	600x600x9mm
Material	Glazed ceramic	Glazed ceramic	Glazed porcelain
Usage	All internal rooms	All internal rooms	All internal rooms
Suitability	Walls	Walls	Walls Floors Underfloor heating
Additional	Rectified	Rectified	Rectified

#### 600x200x9mm



Grey Matt B0046495

#### 900x300x9mm



Grey Gloss B0044117



Grey Semi-polished B0044123



Grey Futura Décor Matt B0046496



Grey 3D Décor Gloss B0044118



# INARI

### MARBLE-EFFECT TILES

Beautiful natural marble effect porcelain tiles, featuring realistic veining throughout, infusing living spaces with chic elegance.

#### 900x450x10.4mm



Perla Semi-polished B0044041



Gris Semi-polished B0044043



Crema Semi-polished B0044042

Material Porcelain
Usage All internal rooms
Suitability Walls
Floors
Underfloor heating
Floor grade 5





### MARMORI

### MARBLE-EFFECT TILES

The look of natural marble in a range of rich contrasting shades; perfect for creating a classic or modern interior.

Material | Polished porcelain

Suitability | Walls

Usage | All internal rooms

Underfloor heating

Floor grade 3

Additional Rectified

### 600x600x10mm



Calacatta White Matt B0042448



Pulpis Bronze Matt B0042446



Royal Cream Matt B0042447



St. Laurent Black Matt B0042445



Cloud Grey Matt B0044125







# MARMORI

### LARGE FORMAT TILES

Achieve the 'wow' factor with *Marmori* large format tiles - ideal for creating a continuous, flowing design across open-plan living spaces.

Material | Polished porcelain

Suitability | Walls


Usage | All internal rooms

Underfloor heating

Floor grade 3

Additional Rectified


1200x600x10mm



Pulpis Bronze Polished B0042131

St Laurent Black Polished B0042128

i We recommend sealing polished tiles for extra protection.



# ONYX

### STONE-EFFECT TILES

Subtle in colour and design, the *Onyx* collection creates a tranquil enivronment in any space, with a textured décor to add some *je ne sais quoi*.

	890x290x10mm	600x600x9.5mm
Material	Glazed ceramic	Glazed porcelain
Usage	All internal rooms	All internal rooms
Suitability	Walls	Walls Floors Underfloor heating
Floor grade	-	4
Shade variation	V1	V1
Additional	Rectified	Rectified

### 890x290x10mm



White Gloss B0046417

### 600x600x9.5mm



White Matt B0046419



White Décor Gloss B0046418





# BUXY

### CONCRETE-EFFECT TILES

The hexagon patterns and softly textured surfaces will add interest and style to any room. Ideal for a tranquil yet contemporary space.

# **Suitability** Walls

600x300x10.5mm Material Glazed ceramic Usage | All internal rooms

600x600x10mm Porcelain All internal rooms Walls Floors Underfloor heating

### 600x300x10.5mm




Gris B0041090





Gris Hexagon B0041092





Antracita Hexagon B0041093

#### 600x600x10mm



Perla B0041094



Gris B0041095







# **HANDCRAFTED**

### TEXTURED TILES

Tactile textures and subtle patterns transform the simplest of spaces into a modern scheme that celebrates rustic style.

	600x
Material	Glaz
Usage	All in
Suitability	Walls

Floor grade

600x300x9mm Glazed ceramic All internal rooms Walls

450x450x7.5mm
Glazed porcelain
All internal rooms
Walls
Floors
Underfloor heating

#### 600x300x9mm











Grey Décor B0039854

Grey B0039856


Beige Décor B0039855

450x450x7.5mm









# KNOLE

### STONE-EFFECT TILES

Subtle textures and split-face inspired décors evoke a Scandi style in a neutral colour palette. Pair with wood-effect tiles for a cottagecore look.

	600x300x10.3mm	500x500x9mm
Material	Glazed ceramic	Glazed porcelain
Usage	All internal rooms	All internal rooms
Suitability	Walls	Walls Floors Underfloor heating
Slip rating	-	R9
Additional	Rectified	-


### 600x300x10.3mm



White B0041824



Cream B0041825



Concept White B0041826



Concept Cream B0041827

#### 500x500x9mm



White B0041828



Cream B0041829







# BARRINGTON

### TEXTURED TILES

Striking and bold or soft and subtle, the *Barrington* collection offers shades and textured décors to suit either style.

	500x250x9.2mm	500x500x9mm
Material	Glazed ceramic	Glazed porcelain
Usage	All internal rooms	All internal rooms
Suitability	Walls	Walls Floors Underfloor heating
Slip rating	-	R9
Shade variation	V3 (plain), V2 (décor)	V4

#### 500x250x9.2mm



White B0041845



Cream B0041846



Concept White B0041847



Concept Cream B0041849



Concept Graphite B0041848



Art White B0041850



Art Cream B0041852



Art Graphite B0041851





White B0041853



Cream B0041855



Graphite B0041854







# **CLIVEDEN**

### STONE-EFFECT TILES

The look of natural stone paired with delicate hexagonal décors creates a modern style with a touch of tradition.

Suitability Walls

Material | Glazed ceramic Usage | All internal rooms


Porcelain All internal rooms Walls

Floors Underfloor heating

Slip rating

R9









121

### 500x250x9.2mm



White B0041836



Concept White B0041839





White B0041842



Grey B0041837



Concept Grey B0041840



Grey B0041843



Cream B0041838



Concept Cream B0041841



Cream B0041844

### **POLESDEN**

### TEXTURED TILES

Add dimension to your walls with textured décor options and detailing evocative of natural stone.

A superb option for a bright and welcoming space.

	500x250x9.2mm
Material	Glazed ceramic
Usage	All internal rooms
Suitability	Walls
Slip rating	-

500x500x9mm
Glazed porcelain
All internal rooms
Walls
Floors
Underfloor heating
R9

#### 500x250x9.2mm



Cream B0041831





Concept White B0041832

Concept Cream B0041833






Art White B0041834

Art Cream B0041835


### 500x500x9mm





Knole White B0041828

Knole Cream B0041829







### NATURE

### STONE-EFFECT TILES

Create a calming environment with the neutral tones and linear décor tiles of the best-selling Nature collection. A superb choice for any interior.

Materia
Usag
Suitabilit

Floor grade

Bone B0027738

690x240x9.5mm Glazed ceramic All internal rooms ty | Walls

52.5x52.5mm mosaics Glazed porcelain All internal rooms Walls

Wetroom floors

Floors

Glazed porcelain All internal rooms Walls Floors Underfloor heating Underfloor heating

500x500x8mm

690x240x9.5mm



Grey B0027739



Concept Grey B0027741

52.5x52.5mm (Sheet size 330x330x9.5mm)





Concept Bone B0027740

Grey Mosaic B0027743

500x500x8mm

Grey B0027737



Bone Mosaic B0027742





i All mosaics can be cut and used as borders.



# ROCK

### TEXTURED TILES

Organic forms and geometric shapes create stunning sophisticated features in this natural stone-effect collection.

	690x240x10.7mr
Material	Glazed ceramic
Usage	All internal room
Suitability	Walls
Floor grade	-

nm 600x600x9.6mm Porcelain All internal rooms Walls Floors Underfloor heating

Slip rating -

R9

### 690x240x10.7mm



Grey B0039679



Beige B0039678



Concept Grey B0039681



Concept Beige B0039680



Art Grey B0039683





Grey B0039685 Beige B0039684







# **BRITISH STONE**

### STONE-EFFECT TILES

The unique look and texture of British slate captured in an elegant collection of tiles, British Stone will elevate your interior style.

	600x300x9mm
Material	Glazed ceramic
Usage	All internal roor
Suitability	Walls
Slip rating	-

	600x300x9mm	600x600x9mm
Material	Glazed ceramic	Porcelain
Usage	All internal rooms	All internal rooms
Suitability	Walls	Walls Floors Underfloor heating
Slip rating	-	R10
nade variation	V4	V4

### 600x300x9mm



Grey Matt B0032923



Antracite Matt B0032922



Beige Matt B0032921



Grey Wave Matt B0032926



Antracite Wave Matt B0032925



Beige Wave Matt B0032924





Grey Matt B0032919



Antracite Matt B0032920



Beige Matt B0032918



### **BRITISH STONE**


### LARGE FORMAT TILES

Large format tiles create a seamless look, while the grout lines of mosaics are ideal for extra grip on wetroom floors.

#### 50x50mm mosaic (Sheet 300x300x10mm)



Grey Mosaic Matt B0034000



Antracite Mosaic Matt B0034001



50x50mm mosaic

All internal rooms

Wetroom Floors

Underfloor heating

Material Porcelain

Floors

Usage

Suitability | Walls

Slip rating R10

Shade variation V4

600x1200x11mm

All internal rooms

Underfloor heating

Porcelain

Walls Floors

R10

V4

Beige Mosaic Matt B0033999

#### 600x1200x11mm



Grey Matt B0032966



Antracite Matt B0032967



Beige Matt B0032965

i All mosaics can be cut and used as borders.



# LINEAR

### STONE-EFFECT TILES

Fluent and inspiring, the wave-like pattern flows beautifully across the tiled surface. This calming collection is fantastic for all living spaces.

	600x300x8.5mm	50x50mm mosaics
Material	Glazed porcelain	Glazed porcelain
Usage	All internal rooms	All internal rooms
Suitability	Walls Floors Underfloor heating	Walls Floors Underfloor heating Wetroom floors
Floor grade	4	4





Grey B0038034



Anthracite B0038035

50x50mm (Sheet size 300x300x9.5mm)



Grey Mosaic B0038037



Anthracite Mosaic B0038038



### CAYMAN

STONE-EFFECT TILES

Durable, porcelain tiles with stone-inspired surfaces in three neutral colourways, ideal for any room in the home.

Material | Glazed porcelain

Suitability | Walls

Usage | All internal rooms

Floors Underfloor heating

Floor grade 4 Shade variation V3

#### 600x600x10mm



Chalk Matt B0042721



Grey Multicolour Matt B0042722



Sand Matt B0042723









# **PALEO**

### STONE-EFFECT TILES

Inspired by a range of natural stones, Paleo is the ideal choice for creating a welcoming atmosphere with a sophisticated aesthetic.

Material Porcelain Usage Suitability

All internal rooms Floors Underfloor heating Floor grade 3 (Grey, Anthracite) 4 (White, Clay) Slip rating R10 Shade variation V3





Clay Matt B0046462




Anthracite Matt B0046459





Clay Matt B0046466



Anthracite Matt B0046463





# **PALEO**

### LARGE FORMAT TILES

Capturing the look of natural stone, Paleo brings a sensation of wellness and relaxation in a large format size well suited for open plan spaces.

Material Porcelain Usage | All internal rooms Suitability Walls

Slip rating R10

Underfloor heating Floor grade 3 (Grey, Anthracite) 4 (White, Clay) Shade variation V3



Clay Matt B0046470



Anthracite Matt B0046467







### **REALSTONE RAIN**

STONE-EFFECT TILES

Simple yet elegant, Realstone Rain brings the timeless appeal of stone into your home with a chic, neutral colour palette.

Material Porcelain

Usage | All internal rooms

Suitability | Walls

Underfloor heating

Floor grade 5

Slip rating R10 Additional Rectified





Almond B0040607



Greige B0040368



Taupe B0040710






Almond B0040711



Greige B0040609



Taupe B0040712



# REALSTONE RAIN

### LARGE FORMAT TILES

This collection promises a subtle style statement with large format tiles in neutral shades that create a seamless finish.

Material Porcelain

Usage | All internal rooms

Suitability | Walls

Floors Underfloor heating

Floor grade 5

Slip rating R10 Additional Rectified







Almond B0039937



Greige B0039938



Taupe 80039939







# **VEINED STONE**

STONE-EFFECT TILES

Natural stone-effect porcelain tiles inspired by the delicate veining and shade variation seen in English veined limestone.

### 600x600x9mm







Dark Greige B0043803




Material Glazed porcelain
Usage All internal rooms

Underfloor heating

Suitability Walls

Slip rating R10

Antracite B0043804







# STONE BY STONE

### STONE-EFFECT TILES

This appealing natural stone-look tile collection will add a touch of luxury to your home with its simple, elegant and timeless aesthetic.

	600x200x9mm
Material	Glazed ceramic
Usage	All internal roor
Suitability	Walls
Floor grade	-

450x450x9mm
Glazed porcelain
All internal rooms
Walls
Floors
Underfloor heating

### 600x200x9mm




Beige B0032818



Beige Scored B0032820





Beige B0032822



Brown B0032819



Brown Scored B0032821



Brown B0032823





# **EARTH**

### STONE-EFFECT TILES

Made with recycled content and bearing the eco seal of approval, these natural stone-effect tiles bring a sleek look to interiors.

Material Glazed porcelain Usage | All internal rooms Suitability | Walls Floors Underfloor heating Floor grade 5 Slip rating R9 Additional Rectified

### 600x300x8.5mm




Grey B0022587



Black B0022589





Grey B0022584



Black B0022586



# **MONTECARLO**

### TEXTURED TILES

Textured split face tiles which bring depth and character to your living space. An inspirational, tactile aesthetic perfect for feature walls.

Material | Glazed porcelain Usage | All internal rooms Suitability Walls

### 675x455mm (thickness from 8 to 11mm)



White Split Face B0023949



Light Grey Split Face B0023951



Beige / Brown Split Face B0023950



Anthracite Grey Split Face B0023952



# **SLATE MIX**

### TEXTURED TILES

Add a perception of depth to your walls with stone-inspired textures in a split face design. A stunning choice for a multi-tonal feature wall.

Material Porcelain


Usage All internal rooms External spaces

**Suitability** Walls

Fire surrounds\*

Shade variation | V4





152 SLATE MIX \*See guidelines on page 190.

# **TIFFANY**

### TEXTURED TILES

Create a dramatic tonal feature wall with split face décor tiles inspired by the organic aesthetic of natural stone.


Material Porcelain

Usage All internal rooms External spaces

Suitability | Walls

Fire surrounds\*





\*See guidelines on page 190. 154 TIFFANY

# **VESUVIO**

### TEXTURED TILES

Capturing the look and texture of volcanic stone, the *Vesuvio* collection brings dimensional textured décor to walls with beautiful tonal variations.

610x150mm (thickness from 7 to 11mm) (4 tiles shown)



Material Porcelain

Suitability Walls


Usage All internal rooms External spaces

Fire surrounds\*

Grey B0046474



Antracite B0046473



**156 VESUVIO** \*See guidelines on page 190.

# INWOOD

### TEXTURED TILES

Bring a touch of Scandinavian style to the walls of your home with the look of raw wood in a layered split face-effect tile.

610x150mm (thickness from 7 to 11mm) (4 tiles shown)




3D Beige 80039804

B0039803



Material Usage All internal rooms External spaces

Suitability Walls Fire surrounds\*



158 INWOOD \*See guidelines on page 190.

# **SHERWOOD**

WOOD-EFFECT TILES

This small-format wood-effect collection is perfect for creating feature floor layouts such as the everpopular herringbone pattern.







# **ASPENWOOD**

### WOOD-EFFECT TILES

Taking inspiration from the depth and character of timber, Aspenwood captures the natural beauty of wood while offering the benefits of porcelain.

Material | Glazed porcelain

Suitability | Walls

Usage | All internal rooms

Underfloor heating

Floor grade 4 Slip rating R10

Shade variation V3








Mink B0039934




Greige B0039928



Dark Greige B0039929



Gris B0039930



Dark Gris B0039931







# **ASPENWOOD**

### WOOD-EFFECT TILES

Designed to transform both walls and floors, Aspenwood can be used to zone the space or create a cosy urban setting.

Usage | All internal rooms

Material Glazed porcelain

Suitability Walls

Underfloor heating

Floor grade 3 (Wenge, Dark Wenge) 4 (All other colours)

Slip rating R10 Shade variation V3

1200x200x10mm



Beige B0039927



Cherry B0039935



Wenge B0039932



Dark Wenge B0039933



Anthracite B0039936







# **MOULDEN**

WOOD-EFFECT TILES

Boasting the warm and natural look of real wood, the Moulden collection can be used throughout the home for a truly realistic look.

1200x200x11mm



Ivory Matt B0042729



Grey Matt B0042728



Beige Matt B0042727



Greige Matt B0042730



Material Glazed porcelain Usage | All internal rooms

Suitability Walls

Underfloor heating

Floor grade 4







# **TREVERKEVER**

### WOOD-EFFECT TILES

With realistic textures and a range of warm tones, these tiles embody the aesthetic characteristics of natural wood.

1200x200x10.5mm



Natural B0026940



Sand B0026941



Ash B0026939



Musk B0026942

Material Glazed porcelain
Usage All internal rooms
Suitability Walls
Floors
Underfloor heating
Floor grade 5
Slip rating R10







# RUST

## INDUSTRIAL-STYLE TILES

Add character to your contemporary space with the distressed shading and scraped décor tiles of the *Rust* collection.

	600x300x8.5mm	600x600x10mm		
Material	Glazed ceramic	Glazed porcelain		
Usage	All internal rooms	All internal rooms		
Suitability	Walls	Walls Floors Underfloor heating		
Floor grade	-	3 (Dark Iron) 4 (Beige) 5 (White)		
Slip rating	-	R9		

### 600x300x8.5mm



White B0039960



Dark Iron B0039959



Beige B0039961



White Scraped Décor B0039963

600x600x10mm



Dark Iron Scraped Décor B0039962



Beige Scraped Décor B0039964



White B0039966



Dark Iron B0039965



Beige B0039967



# STIX

### INDUSTRIAL-STYLE TILES

Craft a fashionable living space and introduce tactile textured décors into your home with the contrasting shades of Stix.

	600x300x9mm	450x450x9mm
Material	Glazed ceramic	Glazed porcelain
Usage	All internal rooms	All internal rooms
Suitability	Walls	Walls Floors Underfloor heating
Floor grade	-	2 (Black) 4 (White)
Slip rating	-	R9

### 600x300x9mm



White B0039921



Black B0039922



White Line Décor B0039923



Black Line Décor B0039924





White B0039925



Black B0039926

i Floor tiles with a PEI 2 rating are suitable for bathroom and en-suite floors.



# URBAN

### LARGE FORMAT TILES

Durable porcelain tiles with a contemporary, industrial look, ideal for seamlessly connecting living spaces in an open plan layout.

Material | Glazed porcelain Usage | All internal rooms

Suitability | Walls

Underfloor heating

Floor grade 4

### 800x800x10mm



Light Grey Matt B0042726



Grey Matt B0042725



Dark Grey Matt B0042724







# WHITE COLLECTION

Using white tiles on your walls creates a bright and open space that is both fresh and timeless.
White also provides a blank canvas for adding pops of colour through furnishings and accessories.

Material Glazed ceramic
Usage All internal rooms
Suitability Walls

300x100x5mm

Step White Gloss B0000357 Scala White Matt B0000353

200x250mm



Plain White Gloss B0015547



Bumpy White Gloss B0046918


300x200x7mm



Simplicity White Gloss B0043055

Simplicity White Matt B0043056

600x300mm




White Gloss B0046513



White Matt B0046514







# **MOSAICS**

Be creative with our beautiful selection of mosaics. Perfect for creating a statement splashback or stylish feature wall.

Material Glass Natural stone

Usage | All internal rooms Suitability | Walls





Atlas Fusion Glass/ Metal Mix Mosaic B0042265



Atlas Gold Glass/Metal Mix Mosaic B0042262



15x15mm

Cedar Grey Glass/ Stone/Metal Mix Mosaic B0042280

(300x300x8mm sheet)




30x15mm

300x300x8mm sheet

Saturn Silver Glass/ Metal Mix Modular Mosaic B0042268

(300x285x8mm sheet)

48x15mm (300x300x8mm sheet)



Creswell Grey Stone & Metal Mix Linear Mosaic B0042248



Hutton White Glass/ Stone/Metal Mix Linear Mosaic B0042276



30x15mm

30x15mm

Platinum Lancer 139 Glass/Metal Mix Mini Brick Mosaic



B0042242





(290x270x8.3mm sheet)



Cream Glass/Stone/ Metal/Pearl Mix Mini Brick Mosaic B0042287

48x23mm



Castell Grey Stone & Metal Mix Brick Mosaic B0042246

300x295x8.5mm sheet



Ashby Grey Glass & Metal Dusk Grey Herringbone Mix Offset Linear Mosaic Glass & Mirror Mosaic

B0042257


150x75mm (305x300x5mm sheet)



Lumiere Bevel Mirror Brick Mosaic B0042260

i All mosaics can be cut and used as borders. We recommend sealing Natural Stone products for extra protection.









# **TILE LAYOUTS**



Linear (Square)



Brickbond



Vertical Brickbond



Linear (Rectangle)



Offset Brickbond




Herringbone



Vertical Linear



Diagonal Offset Brickbond



Diagonal Herringbone

# **TILE TRIMS**


Tile trims not only protect the exposed edges of your tiles, they can look great too!

Choose from a range of colours, finishes and shapes to complement or contrast your choice of tiles for an enhanced finish. From classic white PVC, to modern and sleek brushed silver, we have a range of trims to suit any project.

Use around windows and sills, the edges of splashbacks in your kitchen or to hide any raw join or transition in your tile layout, reducing the need for mitred tile cuts and sharp hazardous edges.

Our PVC and metal trims are quick and easy to install, hard wearing and durable, with corner pieces available to ensure a seamless finish. We also have a range of stone-effect trims which match the look of stone-effect tiles.









# **GROUT AND SILICONE**



# White

For a clean look, white grout and silicone are sure to deliver the crisp finish you need. Light grout and silicone will blend well with tiles in similar shades and contrast with colourful or dark tiles. Consider whether you want to emphasise your tile layout pattern before selecting a colour.



# Matching grout

From white and beige to grey and black, every shade of tile can be closely matched to a grout and silicone colour. Choosing a matching grout will keep the emphasis on your tiles, and create a seamless look which flows undisturbed across your walls or floor.



# Cream and beige

The warmer shades of cream and beige grout are ideal for a traditional look and contrast well with richly coloured tiles such as *Poitiers* Indigo (above). Natural stone and wood-effect tiles in beige and brown tones coordinate well with these colours if you're seeking a cohesive look.



# Dark colours

To really make white or light coloured tiles stand out, pair them with a dark coloured grout in grey or black. The monochrome look is simple, effective and will easily add drama to your tiles. Dark coloured grout is also ideal for tiles in similar shades if you wish to focus on the look of your tiles rather than layout.



# Colourful grout

Bring some flair to your design with a bold coloured grout to either contrast or complement your choice of tiles.

A colourful grout can add zest to a plain white tile or blend seamlessly with a vibrant choice such as *Dyroy* Blue.



# Floor tile grout

As with wall tiles, the colour options for grouting floor tiles are plentiful. Carefully consider the type of foot traffic your tiles will be exposed to when selecting a colour. Darker shades will discolour less quickly and are better suited for areas with outdoor access.



# weberjoint premium

- PURE CLEAN technology –
  more resistant to stains and dirt
- Easy to apply, rapid setting and water repellent
- Extra flexible for all tile types
- Joint widths 1-20mm
- Anti-mould and scratch resistant
- 2 year product shelf life
- 18 colours with matching silicones

@SGWeberUK



Ice Grey White

Platinum Ivory

Grey Jasmine

Silver Grey Limestone

Misty Grey Sandstone

Storm Grey Beige

Slate Natural

Charcoal Dark Sand

Black











mail@netweber.co.uk



Brown





As well as quality products, BAL provides complete backup with our nationwide on-site support team, free technical advice service and range of online tools. No other brand can offer you the benefit of more than six decades of experience and expertise. What's more, all products which bear the BAL name come with a unique, written 25-year guarantee, giving you peace of mind that BAL won't let you down.

# tiling you can trust

# When you work with BAL there's no need to worry.

With over 50 years' market-leading experience, BAL provides innovative product solutions and a range of free services to ensure you bring your build visions to reality.



YOU + SBAL

As the UK's leading brand of preparation, fixing and finishing products for tiling professionals, you can trust BAL for specialist solutions whatever the tile material, background or function of the tiled environment.

Founded in 1963 by the British Ceramic Tile Council to carry the standard for the British tiling industry, BAL's product range leads the way in innovation and quality for lasting performance and includes;

- High performance levelling compounds to prepare any floor for tiling, quickly and simply.
- Tanking systems to protect tiling in wet environments whether internal or external.
- A range of easy-to-use adhesives from readymixed products to rapid-setting adhesives with extended open times.
- Pro-hygiene grouts and sealants in a range of colours to compliment or contrast your choice of tile.



Trusted system solutions

bal-adhesives.com










# Why choose Carlo Boar De Carlo







Easy to work with



Can be covered immediately with tiles, filler or plaster



Waterproof



Truly light-weight approx. 3-6 kg/m² dependent on thickness



Optimum insulation properties  $\lambda_D=0.034 \text{ W/(m\cdot K)}$ 



High compressive strength> 300 kPa



Complete with general building code test certificate (abP)



For rooms exposed to high levels of moisture (Wear class A1 and A2)





















# The Floor Heating Comfort You Deserve

MAXIMUM RELIABILITY
Proven Technology & 12-Year Total Care Warranty



Discover Our Range Of Underfloor Heating Products

# CONTROL YOUR HEATING. EVERYWHERE. ANYTIME.



### **EASY AND FAST INSTALLATION**

For use only under tiles and natural floor. Ultra thin 3.5 mm thick heating cable and no need to raise floor levels. The thin, self-adhesive heating mat exists in 2 power outputs: 90 w/m² and 160 w/m².

### **TOUCHSCREEN THERMOSTAT**

Minimalist to fit into any interior, eye-catching when you look at it. Available in different designs: black or switch gear frames (white, anthracite or metallic).

The SENZ WIFI will look stunning in any space.

# SENZ WIF® EYE FOR DESIGN













# The SENZ WIEL range of the

The SENZ WIFI range of thermostats enables you to control your electric floor heating system simply and easily through an innovative touchscreen functionality and WIFI capability like the SENZ-WIFI App or voice control through smart speakers.

# **GUIDELINES**

### **Glazed ceramic tiles\***

The most common type of tile, glazed ceramics possess specific technical properties and a glaze coating that physically and hygienically protects the tiles. The base is clay-based and porous; bucket cement is normally used to fix these tiles. They are used internally on walls and floors. In general the floor tiles are thicker, hence stronger, as they carry weight and more traffic. Cutting is via scoring the ceramic surface and then by snapping using pressure. Tile cutters are readily available. Tiles are available in many different sizes and thicknesses. Designs and colours can be applied during the firing of the tile, making these a very common and adaptable internal tile.

### Porcelain tiles\*

Porcelain tiles are very durable, low porosity tiles suitable for domestic and most commercial applications. They can be fitted to walls and floors however always check to ensure that the wall can bear the weight of these tiles. Always fix porcelain tiles using cement-based adhesive; an example is BAL Single Part Flexible. Plaster board and plaster walls must be primed before fixing for example using BAL Prime APD. As an extremely hard material cutting can be a problem, for best results cut these tiles with a diamond bladed wet saw. Due to their very low absorbency (vitrified or fully vitrified) porcelain tiles do not normally require sealing. Polished tiles however have a slight degree of microporosity as a result of the polishing process. If used in areas subject to a high level of spillage, polished tiles can be sealed to further protect. Matt tiles can also be sealed in high-risk areas, e.g. light coloured tiles installed on commercial kitchen floors.

### Glazed porcelain tiles\*

Porcelain tiles with an opaque to transparent coating that have been fired to the tile biscuit. This type of tile has a vitreous covering on the face of the tile, which is fluid impermeable.

### Polished porcelain tiles\*

Shiny surface of un-glazed tiles, achieved by mechanical polishing at the final stage of production. We recommend sealing polished porcelain tiles for extra protection.

### Rectified tiles\*

A rectified tile has been mechanically cut to size after the firing process. This process creates a precise edge and, as a result, can be laid with a tighter grout joint than an unrectified tile. Great care must be taken when fixing to ensure tiles are fixed flat and not lipped.

### **Glass mosaics\***

Glass mosaics are suitable for walls in all internal installations and for domestic bathroom floors, where they will only be subject to light foot traffic. In some ranges a slip resistant 'grip' finish is available for wet floors such as walk-in showers. Glass mosaics should always be fixed with white cement-based adhesive, eg: BAL Mosaic-Fix. For fixing to plaster and plaster board, the surface should be first primed with BAL Prime APD or similar. Glass mosaics are supplied in sheets and when fixing the fabric mesh goes towards the wall, setting them in line to obtain a correct vertical and horizontal meeting of joints. Tap the surface of the mosaics with a rubber float to ensure adequate adhesion and flatness.

Some glass mosaics may be supplied with brown paper sheets with or without a fabric mesh. These are fixed in the same way, but with the brown paper facing out. When the adhesive has set, wet the paper thoroughly with a sponge and peel the paper off holding one corner. Please be aware that due to the translucent nature of glass mosaic, final colour and shade of the fixed material can vary especially depending on the lighting and location of the tiles.

### Wood burner / fire surrounds\*

Ceramic tiles are suggested for use on wood burner and multi-fuel stove surrounds, hearths and chimney breasts as a decorative feature only. These tiles should not come into close contact with heat source or naked flames. This is a suggestion only and we advise to check the specific suitability of tiles and associated fixing products prior to installation.

### Tile thickness

Tile thicknesses quoted are correct at the time of going to press. However, manufacturers do make changes and if this is particularly important for you, please check before ordering.

### Frost resistant tiles

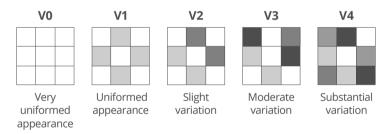
Tiles specifically designed by the manufacturer to withstand freezing/thaw conditions. Hence suitable for exterior applications exposed to the elements, high humidity and very low temperatures.

### Crazing

A fine hairline cracking which sometimes appears on the glaze of the tile. This is usually caused by tensile stress between the tile biscuit and glaze. This may have been intentionally produced for artistic effect.

### **Shade variation**

Shade variation is an inherent feature of some ceramics and it is therefore imperative that you visually check blends prior to fixing. Care should always be taken to ensure that sufficient tiles are purchased within the same batch to complete the job, as no claims for variations or quality can be entertained after fixing.



- **V0** Pieces of the same shade value are very uniform and smooth in texture.
- V1 Minor variations in colour and / or structure for a restful, natural effect.
- V2 Clearly distinguishable differences in texture and / or pattern within similar colours.
- While the colour and / or texture on a single piece of tile could be indicative of the colour and / or texture on the other tiles, the amount of colour and / or texture variation on each piece may be significant.
- V4 Random colour and / or texture differences from tile to tile, so that one tile may have totally different colour and / or texture from that on other tiles. Thus, the final installation will be unique.

### **PEI** ratings (floor grade)

The construction and qualities of tiles differ greatly.

One classification that influences / affects where to use specific tiles is Abrasion Resistance PEI ratings.

Below are four different classifications:

- 2 Light traffic. Suitable for residential wall use and bathroom floor applications.
- 3 Light to moderate traffic. Residential wall and floor use.
- 4 Moderate to heavy traffic. Residential wall and floor use with external access.
- 5 Heavy traffic. Suitable for all residential wall and floor use with external access.

Please note: We would recommend the use of a door mat within a mat well to all external doors.

### R ratings (anti-slip grade)

The R rating of a floor tile refers to slip resistance and how safe it is to use in environments where the floor is inclined or likely to get wet. R ratings are mainly considered when fixing tiles in a commercial or public space but have been included in this brochure where available for reference. The lowest rating available is R9. The classifications are as follows:


- R9 Slip likely to occur between 3°-10° incline.
  Suitable for entrance areas, stairs, dining rooms and living spaces.
- R10 Slip likely to occur between 10°-19° incline. Suitable for toilets and wash rooms.
- R11 Slip likely to occur between 19°-27° incline.
  Suitable for domestic kitchens / small
  commercial kitchens.
- R12 Slip likely to occur between 27°-35° incline.
  Suitable for domestic kitchens / large
  commercial kitchens.
- **R13** Slip likely to occur over 35° incline.

<sup>\*</sup>We strongly recommend the use of a professional tiling contractor for your installation.

# **INDEX**

Please note: some individual tiles within a collection may not be suitable for all purposes indicated in this table. Please check for individual tile suitability on the collection pages.

Bathroom tiles	Page 2
Kitchen tiles	Page 28
Living area tiles	Page 40
All tiles	Page 57
Tile layouts	Page 180
Tile trims	Page 181
Grout and silicone	Page 182
Tile fixing	Page 184
Wetroom solutions	Page 186
Underfloor heating	Page 188
Guidelines	Page 190





Tile collection	Page	All walls	Bathroom floors	Wetroom floors	Kitchen floors	Living area floors	Wood burner / fire surround
Alba	66	<b>✓</b>	×	×	×	×	✓
Arles	64	✓	×	×	×	×	✓
Aspenwood	162	✓	✓	×	✓	✓	×
B&W Star	94	<b>✓</b>	✓	×	✓	✓	×
Barrington	118	<b>✓</b>	✓	×	✓	✓	×
Bevelled	72	<b>✓</b>	×	×	×	×	✓
British Stone	128	<b>✓</b>	✓	Mosaics	✓	<b>✓</b>	×
Buxy	112	<b>✓</b>	✓	×	✓	<b>✓</b>	×
Calacatta	92	✓	✓	×	✓	✓	×
Calacatta Gold	90	<b>✓</b>	✓	×	<b>~</b>	✓	×
Carrara Brick	86		×	×	×	×	
Cayman	134	<b>/</b>		×	✓	✓	×
Cliveden	120			×	· /	· /	×
Contrasti	78			×			
Cuban	80			×			
Devon	68		×	×	×	×	
	58						
Dyroy			×	×	×	×	<b>✓</b>
Earth	148			×			×
Handcrafted	114		<u> </u>	×		<u> </u>	×
Havana	82	<b>~</b>	<b>✓</b>	×	✓	<b>✓</b>	<b>✓</b>
Inari	104	<b>✓</b>	<b>✓</b>	×	✓	✓	×
Inwood	158	<b>✓</b>	×	×	×	×	✓
Kingston	88	<b>✓</b>	<b>✓</b>	×	✓	<b>✓</b>	×
Knole	116	<b>✓</b>	✓	×	✓	✓	×
Linear	132	✓	✓	Mosaics	✓	✓	×
Marmori	106	✓	✓	×	✓	✓	×
Montecarlo	150	✓	×	×	×	×	×
Mosaics	178	<b>✓</b>	×	×	×	×	×
Moulden	166	✓	✓	×	✓	✓	×
Nador	62	✓	×	×	×	×	✓
Nature	124	✓	<b>~</b>	Mosaics	✓	✓	×
Nebula	98	<b>~</b>	✓	×	✓	✓	×
Onyx	110	✓	✓	×	✓	<b>✓</b>	×
Paleo	136	✓	✓	×	✓	✓	×
Poitiers	74		×	×	×	×	
Polesden	122		9	See coordinating	Knole tile rans	ge.	×
Realstone Rain	140	✓ ×		×	√ore tile rung	√	×
Rock	126			×	· /	·	×
Rust	170			×	· /	·	×
Sherwood	160			×			×
Shimmer	70		×	×	×	×	~
			×	×	×	×	
Slate Mix	152			×			×
Stix	172						
Stone by Stone	146			×			×
Tiffany	154		×	×	×	×	<b>✓</b>
Titan	60		×	×	×	×	<b>✓</b>
Treverkever	168		<u> </u>	×	<b>✓</b>	<u> </u>	×
Tundra Sky	102	✓	<u> </u>	×	<b>✓</b>	<u> </u>	×
Urban	174	<b>✓</b>	<b>✓</b>	×	✓	<b>✓</b>	×
Varadero	76	<b>✓</b>	<b>✓</b>	×	✓	<b>✓</b>	×
Veined Stone	144	<b>✓</b>	<b>✓</b>	×	✓	✓	×
Vesuvio	156	<b>✓</b>	×	×	×	×	✓
Victorian	84	<b>✓</b>	✓	×	✓	✓	×
White Collection	176	<b>✓</b>	×	×	×	×	×



# G.E.M.I.N.I. Note your favourite tile ranges below...

Tile Range	Page No.	Size	Colour	Code

Colour photos and product shots are intended as a guide only, to give an indication of colour and texture. Products will vary in colour, texture and shade. Please always check prior to fixing. In the interest of continuing design, development and product improvements, we reserve the right to alter, amend or delete products without prior notice. All dimensions are in millimetres. Whilst every care has been taken in the production of this brochure, we cannot be held responsible for any errors or omissions. This brochure does not form part of a contract of sale.

